STREET TREE PACKAGE


PROJECT: BRIDGEFIELD-STAGE 10A&10B

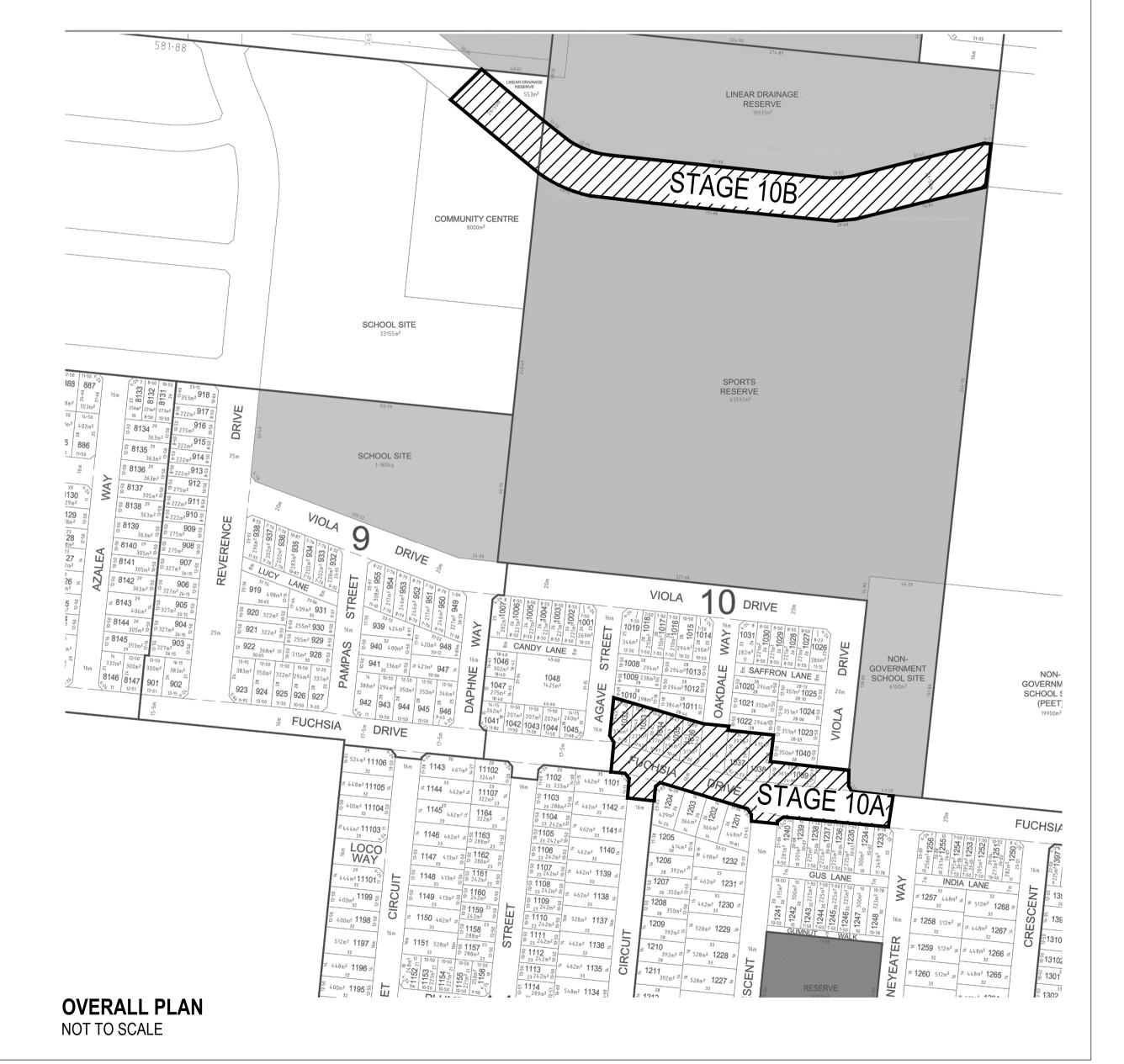
CLIENT: GOLDFIELDS

ISSUE: B - A/MENTS COUNCIL COMMENTS

DRAWING SCHEDULE:

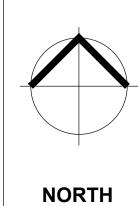
DRAWING NO.	DRAWING TITLE	ISSUE	
SST00	COVER PAGE	В	
SST01	STREET TREE PLAN	В	
SST02	LANDSCAPE DETAILS 01	В	
SST03	LANDSCAPE DETAILS 02	В	





APPROVED:	DRAWING NOTES:			PROJECT:	DRAWING TITLE:		
	ISSUE	DATE	DESCRIPTION	INITIALS	BRIDGEFIELD-STAGE 10A&10B	COVER PAGE	
	A	29.09.20	FOR APPROVAL	NL	DRAWING NO.:	ISSUE:	
DATE:	В	25.02.21	A/MENTS COUNCIL COMMENTS	NL	SST00	В	
					SCALE:	DRAWN BY:	CHECKED BY:
					NTS	NL	MWS

GOLDFIELDS
BUILDING 5, 658 CHURCH ST
RICHMOND VIC 3121

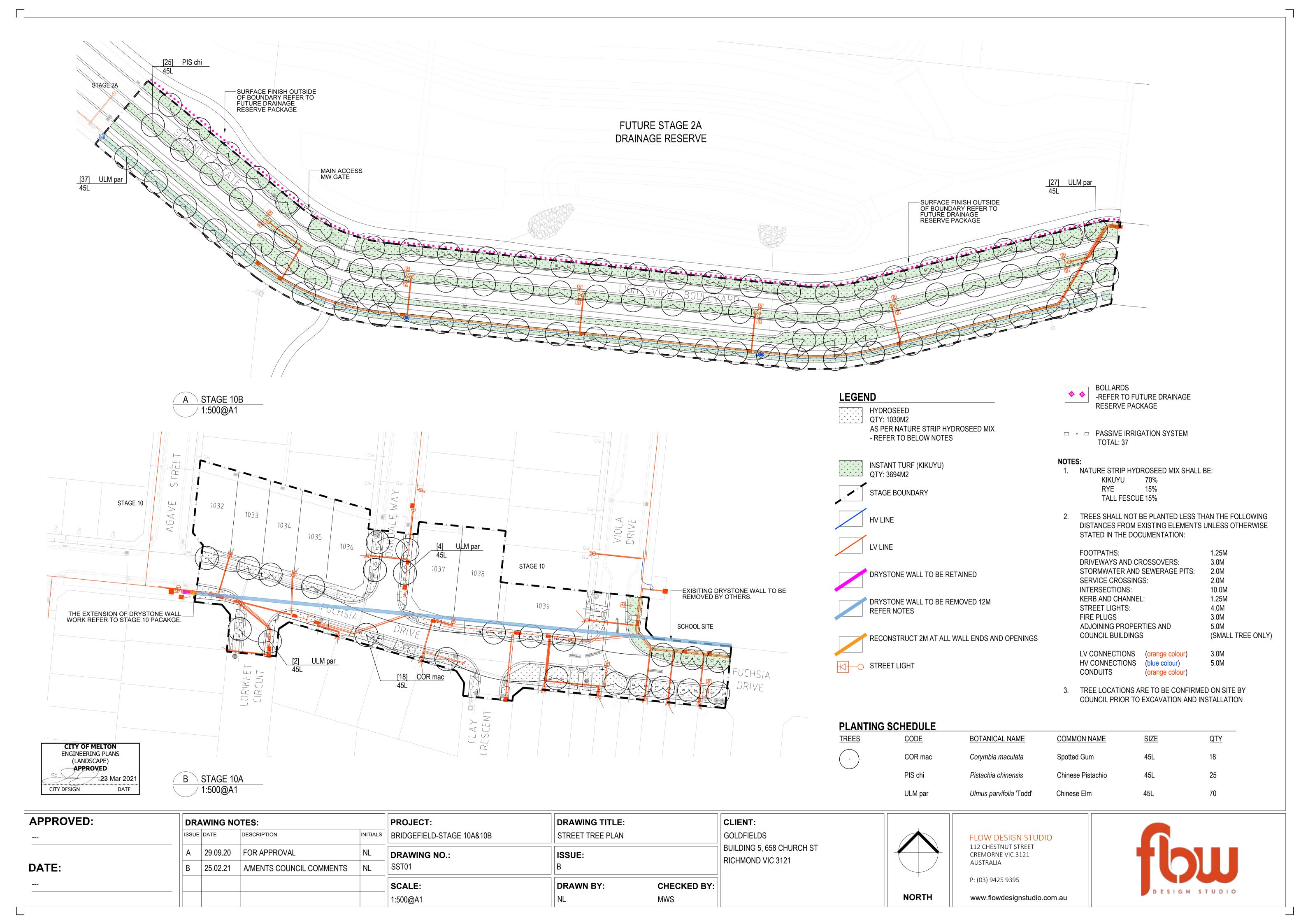


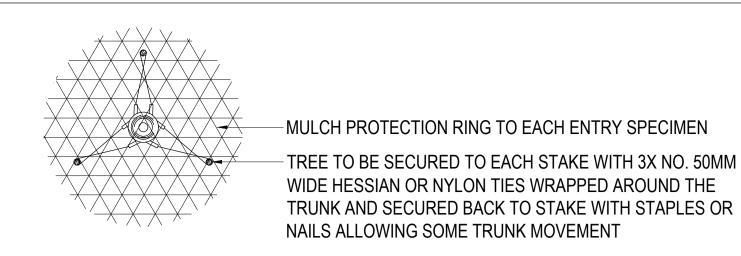
FLOW DESIGN STUDIO 112 CHESTNUT STREET CREMORNE VIC 3121 AUSTRALIA

P: (03) 9425 9395

www.flowdesignstudio.com.au







TO PROMOTE LATERAL ROOT GROWTH THE PLANTING HOLE SHOULD BE NO LESS THAN 2 TIMES THE DIAMETER OF THE ROOT BALL

NOTES:

- TREES SHALL BE SELF SUPPORTING
- TREES SHALL BE OF GOOD HEALTH AND VIGOR
 ENSURE ALL LABELS WIRES, TWINE AND OTHER BINDING MATERIALS ARE REMOVED FROM PLANTING MATERIAL,
- WATER IMMEDIATELY FOLLOWING PLANTING, SAUCER
 TO BE FILLED TWICE

INCLUDING ROOT BALLS PRIOR TO BACKFILLING

- SITE TO BE LEFT CLEAN AND TIDY ON COMPLETION OF PLANTING, REMOVE WEEDS AND BUILDING SPOIL FROM TREE PLANTING ZONE
- FOR TREES BETWEEN:
- 1.5M-2.5M HIGH SUPPLY STAKES AT 1.8M HEIGHT,
- 2.5M-3.0M HIGH SUPPLY STAKES AT 2.1M HEIGHT,
 ABOVE 3.5M HIGH SUPPLY STAKES AT 2.4M HEIGHT
- ANY VARIATIONS TO THIS DETAIL TO BE SUBMITTED FOR
- APPROVAL PRIOR TO ANY PLANTING
 MULCH SURROUND TO TREES IN GRASS AREA TO FINISH

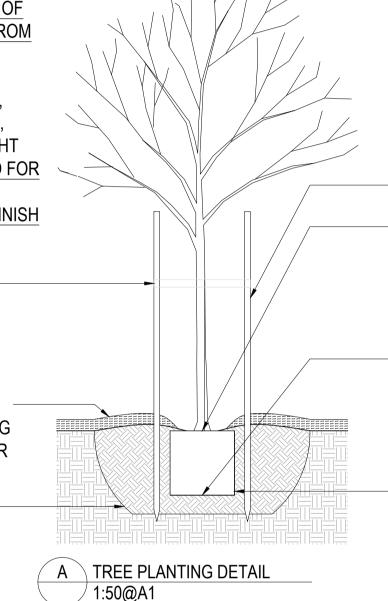
50MM WIDE NYLON OR HESSIAN TIES FIXED AT STAKE, PLACED 300MM SPACING, NO GREATER THAN ½ TREE HEIGHT. TIES ARE TO BE LOOSE FIT AND ALLOW FOR

WITH NEAT SPADE CUT EDGE

SAFE MOVEMENT OF TREE CANOPY

MULCH AS SPECIFIED TO A MIN. DEPTH OF 150MM FROM - EDGE OF THE ROOT BALL TO THE EDGE OF THE PLANTING PIT. KEEP MULCH AWAY FROM STEM AND DO NOT COVER ROOTBALL

BREAK UP SIDES AND BASE OF EXCAVATION TO 100MM



TREE STAKES TO BE SET VERTICALLY AND CLEAR OF ROOT BALL

— TOP OF ROOTBALL IS FLUSH WITH FINISHED LEVEL OF SITE SOIL. FORM A WATERING BASIN AROUND THE BASE OF THE PLANT ENSURING NO BUILD UP OF SOIL OR MULCH AROUND THE BASE OF THE TRUNK

PLACE PLANT IN CENTRE OF HOLE AT GROUND LEVEL
WITH ROOT BALL RESTING ON THE BASE OF THE HOLE
BACKFILL HOLE WITH APPROVED SITE SOIL.
ROOTBALL TO BE PROPERLY PREPARED PRIOR TO PLANTING.
ENSURE NO ROOTS ARE PROTRUDING ABOVE THE FINISHED SURFACE

EXCAVATE PLANTING HOLE WITH SLOPING SIDES

2xTIMES THE DIAMETER OF THE ROOT BALL.

DEPTH OF PLANTING HOLE TO BE ONLY SLIGHTLY

BELOW THE DEPTH OF THE ROOT BALL.

BREAK UP SIDES AND BASE OF EXCAVATION TO 100MM.

TOP OF ROOT BALL IS FLUSH WITH FINISHED LEVEL OF PLANTING HOLE

NOTES:

- TOPSOIL SHOULD BE FREE OF ROCK AND WEEDS
- NATURE STRIPS SHOULD BE AT 80% COVERAGE AND GERMINATION AT PC

HYDROSEED MIX FOR
GRASS AS PER SPEC

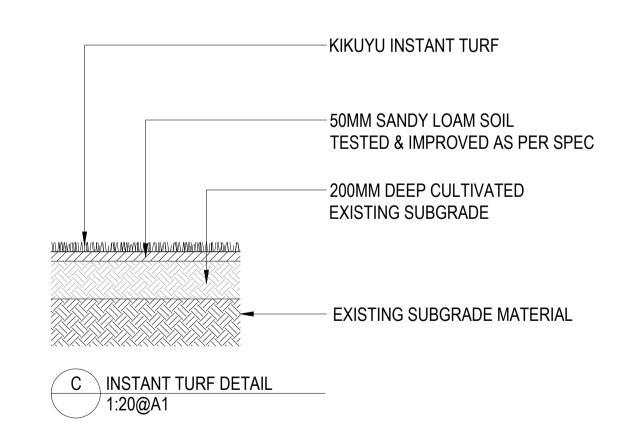
GRADE TO ACHIEVE DESIRED LEVEL &
ENSURE POSITIVE DRAINAGE

30MM IMPORTED SANDY LOAM TOPSOIL OR
STOCKPILED LOCAL TOPSOIL
-TESTED & IMPROVED AS PER SPEC

EXISTING SITE TOPSOIL, MACHINE
CULTIVATE TO 150MM DEPTH AS PER SPEC

EXISTING SUBGRADE MATERIAL

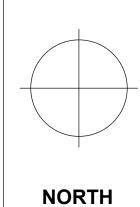
B HYDROSEED DETAIL 1:20@A1



CITY OF MELTON
ENGINEERING PLANS
(LANDSCAPE)
APPROVED
23 Mar 2021
CITY DESIGN DATE

APPROVED:	DRAWING NOTES:		PROJECT:	DRAWING TITLE:	
	ISSUE DATE DESCRIPTION	INITIALS	BRIDGEFIELD-STAGE 10A&10B	LANDSCAPE DETAILS	01
	A 29.09.20 FOR APPROVAL	NL	DRAWING NO.:	ISSUE:	
DATE:	B 25.02.21 A/MENTS COUNCIL COMMENTS	NL	SST02	В	
			SCALE:	DRAWN BY:	CHECKED BY:
			AS SHOWN	NL	MWS

CLIENT:
GOLDFIELDS
BUILDING 5, 658 CHURCH ST
RICHMOND VIC 3121



FLOW DESIGN STUDIO
112 CHESTNUT STREET
CREMORNE VIC 3121
AUSTRALIA

P: (03) 9425 9395

www.flowdesignstudio.com.au



