FL_STAGED STREET TREE SET

PROJECT: CLIENT: ISSUE:

BRIDGEFIELD-STAGE 3 GOLDFIELDS **D-FOR COUNCIL ENDORSEMENT**

DRAWING SCHEDULE:

DRAWING NO.	DRAWING TITLE	ISSUE
SST00 SST01	COVER PAGE STREET TREE PLAN LANDSCAPE DETAILS	D-FOR COUNCIL ENDORSEMENT D D
SST02 SST03	LANDSCAPE DETAILS	D

APPROVED:	DRA	AWING NO	PROJECT:		
	ISSUE	DATE	DESCRIPTION	INITIALS	BRIDGEFIELD-STAGE 3
	A	11.10.18	FOR ELECTRICAL APPROVAL	MG	DRAWING NO.:
DATE:	В	07.11.18	FOR COUNCIL SUBMISSION	MG	SST00
	C	12.12.18	FOR COUNCIL APPROVAL	KML	SCALE:
	D	19.03.19	FOR COUNCIL ENDORSEMENT	KML	NTS

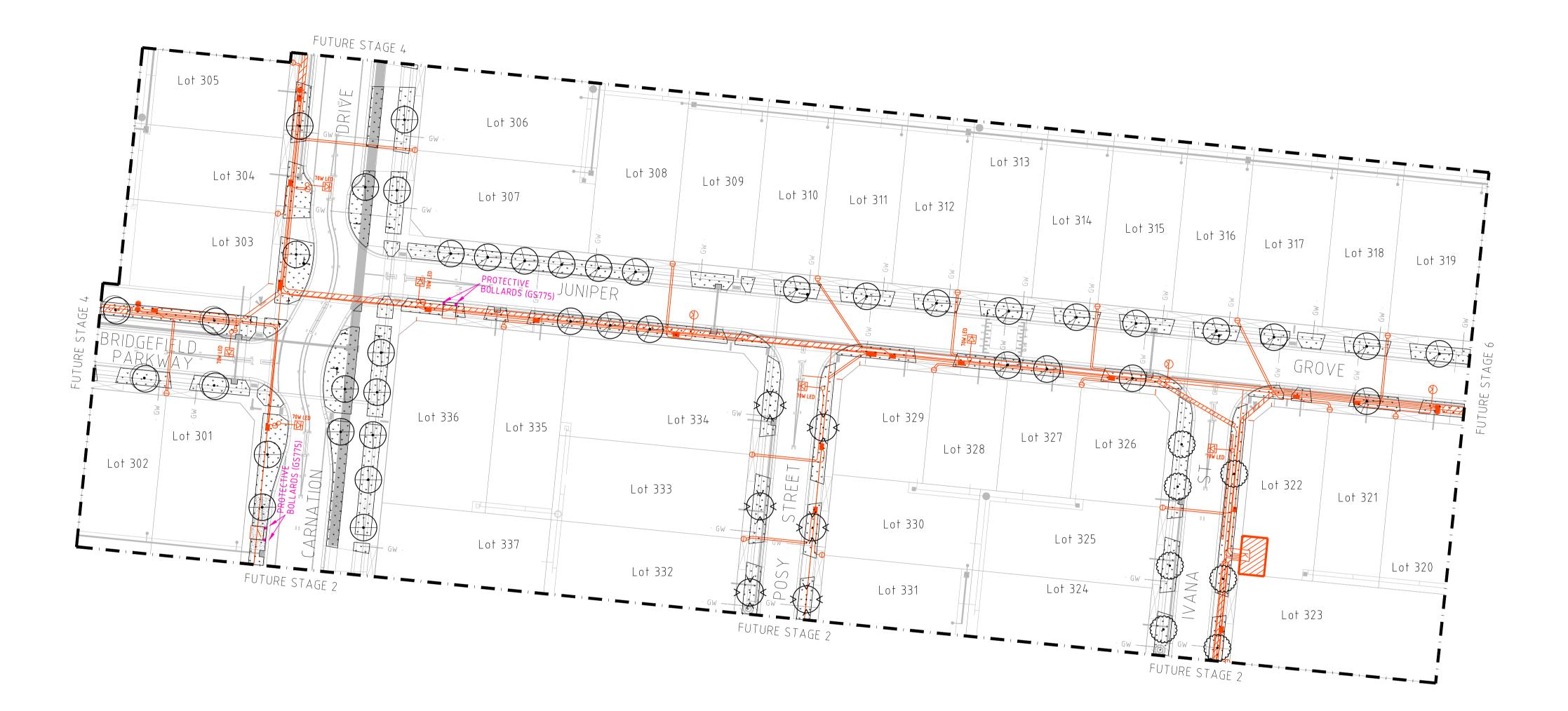


DRAWING TITLE: COVER PAGE ISSUE: D-FOR COUNCIL ENDC	RSEMENT	CLIENT: GOLDFIELDS BUILDING 5, 658 CHURCH STREET RICHMOND VIC 3121		Fler PO B MON AUS
DRAWN BY: KML	CHECKED BY: LU	DRAFI NOT FOR CONSTRUCTION	NORTH	P: (0. www

BOX 21, DNBULK VIC 3783 STRALIA







TREES	CODE	BOTANICAL NAME	COMMON NAME	INSTALL HEIGHT	SIZE	CALIPER	QTY
\bigcirc	GLE tri	GLEDIDSIA Triacanthos 'Sunburst'	Honey Locust	2400mm	45L	30mm	23
	ULM par	ULMUS Parviflia 'Todd'	Chinese Elm	2400mm	45L	30mm	6
\bigcirc	ANG cos	ANGOPHORA Costata	Smooth-Barked Apple	2400mm	45L	30mm	14
\bigcirc	PYR cal	PYRUS Calleryana 'Chanticleer'	Chanticleer Pear	2400mm	45L	30mm	7
\bigcirc	COR mac	CORYMBIA Maculata	Spotted Gum	2400mm	45L	30mm	4
	NOTE: Installati	on height and caliper quated are consitent	with cultivers specified. We we	elcome further discussion	on AS and the	e interpretation of i	t
PPROVED:		DRAWING NOTES:		PROJECT	:		
		ISSUE DATE DESCRIPTIO	N		_D-STAGE 3		

	ISSUE	DATE	DESCRIPTION	INITIALS	BRIDGEFIELD-STAGE 3
	Α	11.10.18	FOR ELECTRICAL APPROVAL	MG	DRAWING NO.:
DATE:	В	07.11.18	FOR COUNCIL SUBMISSION	MG	SST01
	С	12.12.18	FOR COUNCIL APPROVAL	KML	SCALE:
	D	19.03.19	FOR COUNCIL ENDORSEMENT	KML	1:500@A1 / 1:1000@A1

 DRAWING TITLE:
STREET TREE PLAN
 CLIENT:
GOLDFIELDS

 ISSUE:
D
 GOLDFIELDS

 D
 DRAWN BY:
KML

 CHECKED BY:
KML
 CHECKED BY:
LU

 NOT FOR CONSTRUCTION
 NORTH

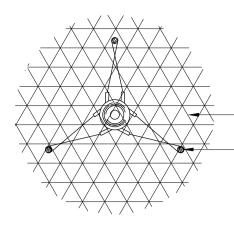
LEGE	END-STREET T	REES	
	GRASS SEEDING APPROX. 1979 SC AS PER NATURE - REFER TO BELC	Q.M STRIP GRASSING MIX	<
	STAGE BOUNDAR	RY	
•••	PROTECTIVE BOI APPROX. 4 IN TO - REFER TO DETA	TAL	
NOTES 1.	•	SSING MIX SHALL BE: 70% 15% E 15%	
		BE PLANTED LESS TH XISTING ELEMENTS U CUMENTATION:	
	FOOTPATHS: DRIVEWAYS AND CF STORMWATER AND SERVICE CROSSING INTERSECTIONS: KERB AND CHANNEI STREET LIGHTS: FIRE PLUGS ADJOINING PROPEF COUNCIL BUILDINGS	SEWERAGE PITS: SS: -: RTIES AND	1.25M 3.0M 2.0M 2.0M 10.0M 1.25M 2.5M 3.0M 5.0M (SMALL TREE ONLY)
l	LV CONNECTIONS HV CONNECTIONS CONDUITS	(orange colour) (orange colour) (orange colour)	3.0M 5.0M

3. TREE LOCATIONS ARE TO BE CONFIRMED ON SITE BY COUNCIL PRIOR TO EXCAVATION AND INSTALLATION

Fleming's Landscapes Pty Ltd PO BOX 21, MONBULK VIC 3783 AUSTRALIA



P: (03) 9756 6105 www.flemingslandscapes.com.au



-MULCH PROTECTION RING TO EACH ENTRY SPECIMEN

- TREE TO BE SECURED TO EACH STAKE WITH 3X NO. 50MM WIDE HESSIAN OR NYLON TIES WRAPPED AROUND THE TRUNK AND SECURED BACK TO STAKE WITH STAPLES OR NAILS ALLOWING SOME TRUNK MOVEMENT

TO PROMOTE LATERAL ROOT GROWTH THE PLANTING HOLE SHOULD BE NO LESS THAN 2 TIMES THE DIAMETER OF THE ROOT BALL

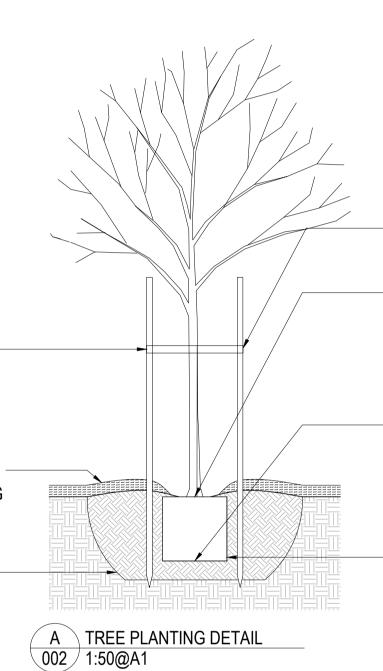
NOTES:

- TREES SHALL HAVE A WELL-DEVELOPED
 TAPER AND BE SELF-SUPPORTING IN BOTH
 BALL AND TRUNK
- EACH TREE MUST DEMONSTRATE A SINGLE
 CENTRAL LEADER WITH GOOD BRANCH
 STRUCTURE THROUGHOUT
- ALL TREES SHALL BE OF GOOD HEALTH AND VIGOR WITH NO PEST OR DISEASE PRESENT
- TREES SHALL SHOW NO SIGNS OF STRESS OR
 DAMAGE
- WATER IMMEDIATELY FOLLOWING PLANTING

50MM WIDE NYLON OR HESSIAN TIES FIXED AT STAKE, PLACED 300MM SPACING, NO GREATER THAN ¹/₂ TREE HEIGHT. TIES ARE TO BE LOOSE FIT AND ALLOW FOR SAFE MOVEMENT OF TREE CANOPY

MULCH AS SPECIFIED TO A MIN. DEPTH OF 150MM FROM EDGE OF THE ROOT BALL TO THE EDGE OF THE PLANTING PIT. KEEP MULCH AWAY FROM STEM AND DO NOT COVER ROOTBALL

BREAK UP SIDES AND BASE OF EXCAVATION TO 100MM



-EXCAVATE PLANTING HOLE WITH SLOPING SIDES 2xTIMES THE DIAMETER OF THE ROOT BALL. DEPTH OF PLANTING HOLE TO BE ONLY SLIGHTLY BELOW THE DEPTH OF THE ROOT BALL. BREAK UP SIDES AND BASE OF EXCAVATION TO 100MM. TOP OF ROOT BALL IS FLUSH WITH FINISHED LEVEL OF PLANTING HOLE

APPROVED:	DR/	AWING NC	DTES:	PROJECT:	
	ISSUE	DATE	DESCRIPTION	INITIALS	BRIDGEFIELD-STAGE 3
	A	11.10.18	FOR ELECTRICAL APPROVAL	MG	DRAWING NO.:
DATE:	В	07.11.18	FOR COUNCIL SUBMISSION	MG	SST02
	С	12.12.18	FOR COUNCIL APPROVAL	KML	SCALE:
	D	19.03.19	FOR COUNCIL ENDORSEMENT	KML	AS SHOWN

- TREE STAKES TO BE SET VERTICALLY AND CLEAR OF ROOT BALL. STAKE TO BE 50MMX50MMX2.4M DRIVEN A MIN OF 800MM INTO GROUND

PLACE PLANT IN CENTRE OF HOLE AT GROUND LEVEL WITH ROOT BALL RESTING ON THE BASE OF THE HOLE BACKFILL HOLE WITH APPROVED SITE SOIL. ROOTBALL TO BE PROPERLY PREPARED PRIOR TO PLANTING.

ROOTBALL TO BE PROPERLY PREPARED PRIOR TO PLANTING. ENSURE NO ROOTS ARE PROTRUDING ABOVE THE FINISHED SURFACE - PLACE PLANT IN CENTRE OF HOLE AT GROUND LEVEL

WITH ROOT BALL RESTING ON THE BASE OF THE HOLE BACKFILL HOLE WITH APPROVED SITE SOIL. ROOTBALL TO BE PROPERLY PREPARED PRIOR TO PLANTING. ENSURE NO ROOTS ARE PROTRUDING ABOVE THE FINISHED SURFACE NOTES:

- TOPSOIL SHOULD BE FREE OF ROCK AND WEEDS
- NATURE STRIPS SHOULD BE AT 80% COVERAGE AND GERMINATION AT PC

— SEED MIX FOR GRASS AS PER SPEC
GRADE TO ACHIEVE DESIRED ENSURE POSITIVE DRAINAGE
 — 30MM IMPORTED SANDY LOAM STOCKPILED LOCAL TOPSOIL -TESTED & IMPROVED AS PER
 — EXISTING SITE TOPSOIL, MACH CULTIVATE TO 150MM DEPTH A
- EXISTING SUBGRADE MATERIA

B GRASS SEEDING DETAIL 002 1:20@A1

DRAWING TITLE: LANDSCAPE DETAILS		CLIENT: GOLDFIELDS		Flemir
ISSUE: D		BUILDING 5, 658 CHURCH STREET RICHMOND VIC 3121		PO BOX MONBU AUSTRA
DRAWN BY: KML	CHECKED BY: LU	NOT FOR CONSTRUCTION	NORTH	P: (03) S www.fle

LEVEL &

I TOPSOIL OR

₹ SPEC HINE AS PER SPEC

ing's Landscapes Pty Ltd X 21, ULK VIC 3783 ALIA

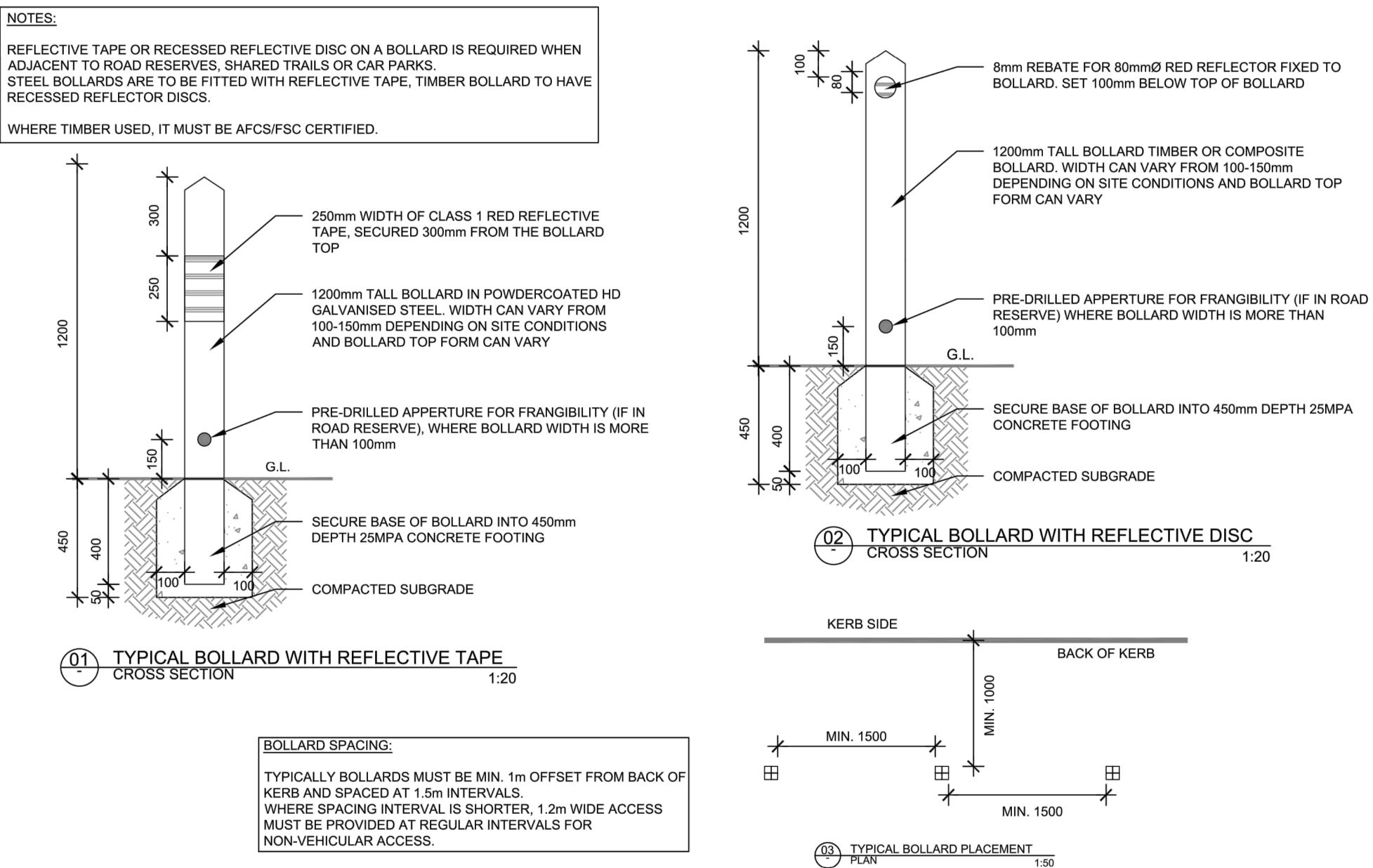


9756 6105 lemingslandscapes.com.au

NOTES:

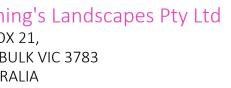
ADJACENT TO ROAD RESERVES, SHARED TRAILS OR CAR PARKS. RECESSED REFLECTOR DISCS.

WHERE TIMBER USED, IT MUST BE AFCS/FSC CERTIFIED.



APPROVED:	DR	AWING N	IOTES:		PROJECT:	DRAWING TITLE:		CLIENT:		
	ISSUE	DATE	DESCRIPTION	INITIALS	BRIDGEFIELD-STAGE 3	LANDSCAPE DETAILS		GOLDFIELDS		Fleming
	A	11.10.18	FOR ELECTRICAL APPROVAL	MG	DRAWING NO.:	ISSUE:		BUILDING 5, 658 CHURCH STREET		PO BOX 2 MONBUL
DATE:	В	07.11.18	FOR COUNCIL SUBMISSION	MG	SST03	D		RICHMOND VIC 3121		AUSTRALI
	С	12.12.18	FOR COUNCIL APPROVAL	KML	SCALE:	DRAWN BY:	CHECKED BY:			P: (03) 97 www.flen
	D	19.03.19	FOR COUNCIL ENDORSEMENT	KML	NTS	KML	LU	NOT FOR CONSTRUCTION	NORTH	

1:50





9756 6105 flemingslandscapes.com.au